

Top 10 Reports of 2015

Reports to Improve County Performance!

October, 2015

Cases Without Recent Activity

10

	*	Ca	ases W	ithout Re	cent Activ	vity
	Ctv	Worker ID	Case Number	NCP Name	Date Open	Recent CAAD
	021	021CSO03	000000000001	snail, slow	08/19/2011	02/20/2015
4 00	021	021CSO05	000000000002	snow, bird	10/21/2014	02/20/2015
	021	021CSO05	000000000003	fall, rain	01/08/2009	12/09/2014
	021	021CSO05	000000000004	smart, person	10/22/2014	11/29/2014
	021	021CSS02	000000000005	sun, shine	05/21/2013	03/26/2015
	021	021CSS02	000000000006	blue, bird	06/25/2012	02/10/2015
	021	021MAO05	000000000007	dog, barney	05/19/2011	02/26/2015
題	021	021MAO05	80000000000	fish, sunny	07/10/2014	02/26/2015
	021	021MAO07	000000000009	apple, tree	03/24/2011	09/22/2014
38	021	021MAO07	000000000010	fruit, snack	01/29/2014	03/18/2015
339	021	021MAO07	000000000011	slow, lane	11/12/2010	10/07/2014
4	021	021MIN03	000000000012	coffee, cup	08/18/2009	01/29/2013
	021	021MIN05	000000000013	pepper, corn	09/10/2009	03/03/2015
	021	021SEA06	000000000014	red, straw	10/24/2013	02/20/2015
	021	021SEA06	000000000015	yellow, yarn	12/04/2012	02/10/2015
100	021 C	ount	15			

Suppression Cases with No Payment in 90 Days


100		4	Sup	pression	Cases	with	No	Pa	ym	ent	in	90	Day	/S
1	Cty	Worker ID	Case Number	NCP Name	CP Name	DLS	CRB	FIN	OLS	PAS	PI	RR	SGH	Last Paid
90	139	139A/D02	000000000000	nop last, first	op last, first	RPA								10/10/2014
饔	139	139A/D02	000000000001	nop last, first	cp last, first	RPA								09/06/2011
	139	139A/D02	000000000002	nop last, first	cp last, first	RPA								09/15/2014
	139	139AID02	000000000003	nop last, first	cp last, first	RPA								09/12/2012
	139	139AID02	00000000004	nop last, first	cp last, first	Р								02/05/2015
60	139	139AID02	000000000005	nop last, first	cp last, first	CMD								01/28/2015
86	139	139AID02	000000000000	ncp last, first	op last, first	CMD			CMD				CMD	03/28/2013
8	139	139A/D02	000000000007	ncp last, first	cp last, first	CMD								01/13/2014
	139	139AID02	800000000000	nop last, first	op last, first	COP							Р	11/18/2011
	139	139A/D02	00000000000000000	nop last, first	op last, first	COP							P	11/18/2011
883	139	139AID02	000000000010	nop last, first	cp last, first	Р								12/02/2013
X3	139	139AID02	000000000011	nop last, first	op last, first	Р								11/05/2013
10	139	139AID02	000000000012	nop last, first	cp last, first	CMD	CMD							03/30/2015
	139	139CS001	000000000013	nop last, first	cp last, first	CMD			CMD					02/20/2015
	139	139CSO01	000000000014	nop last, first	cp last, first	Р								03/24/2015
	139	139CS001	000000000015	nop last, first	cp last, first	ARM	ARM	ARM	ARM		ARM	ARM	ARM	06/06/2008
1	139	139CSO02	000000000016	nop last, first	cp last, first	RPA								04/16/2009
98	139	13903002	000000000017	nop last, first	cp last, first	CMD								08/19/2011
188	139	139CSO02	810000000000	ncp last, first	op last, first	RPA								04/04/2013
100	139	139CSO02	000000000019	nop last, first	cp last, first	RPA								02/24/2014
58	139	139CS002	000000000020	ncp last, first	op last, first	P								03/27/2015
28	139	139CSO02	000000000021	nop last, first	cp last, first	RPA								02/28/2014
68	139	139CS002	000000000022	nce last, first	op last, first	RPA								02/09/2015

	Cases with NCP Address Unknown for 3 Years	
	O	
4	O	

The same		Cases	s with NO	CP Addres	s Unknown for	3 Y	ears
4	Cty 139 139	Worker ID 139CSO09 139CSO09	Case Number 00000000001 0000000000000000000000000	NCP Name ncp last, first ncp last, first	NCP ID 1234567890 1234567891	Addr Type M M	Addr Begin Date 04/02/2012 06/01/2012
	139 139	139CSO09 139CSO11	0000000000003	ncp last, first ncp last, first	1234567892 1234567893	M M	05/23/2012 06/14/2012
		Count	,	Tick less, most	(20409) 1983	M	001412012

Cases with CCC Charge & Youngest Child Over 13

-	7	Case	es with C	CC Charge 8	& Youngest	Child O	ver 13
-	1						
AND SERVICE	Cty	Worker ID	Case Number	NCP Name	CCC Chg	Youngest Child's DOB	Youngest Child's Age
1	135	135CSO01	0000000000001	ncp last, first 1	66.00	03/14/2001	14
	135	135CSO01	000000000000	ncp last, first 2	14.00	07/11/2001	13
	135	135CSO01	000000000003	ncp last, first 3	80.00	03/28/2001	14
	135	135CSO04	000000000004	ncp last, first 4	23.00	09/10/2000	14
Š	135 C	ount		4			



1										
Cty	Worker ID	Case Number	IR	NCP Name	CP Name	Oblig	Seq	PA Arrears	NPA Arrears	Recenti
001	001CSO02	000000000001		Last, first, Middle	Last, First, Middle	JPB	02	5,396.64	0.00	07/07/
001	001CSO02	0000000000002		Last, first, Middle	Last, First, Middle	JPB	01	801.51	0.00	07/27/
001	001CSO02	0000000000003	1	Last, first, Middle	Last, First, Middle	JPB	03	3,769.75	0.00	07/14/
001	001CSO02	000000000004		Last, first, Middle	Last, First, Middle	JPB	01	0.00	508.73	03/31/
001	001CSO02	0000000000005		Last, first, Middle	Last, First, Middle	JPB	02	2,207.29	0.00	10/25
001	001CSO02	000000000000		Last, first, Middle	Last, First, Middle	JPB	02	3,518.01	0.00	07/23
001	001CSO02	000000000007		Last, first, Middle	Last, First, Middle	JPB	02	3,187.60	0.00	07/31
001	001CS004	8000000000000		Last, first, Middle	Last, First, Middle	JPB	02	3,069.13	0.00	07/31
001	001CS004	0000000000009		Last, first, Middle	Last, First, Middle	JPB	02	1,767.17	0.00	07/27
001	001CSO04	000000000010		Last, first, Middle	Last, First, Middle	JPB	02	771.14	0.00	10/20
001	001CS004	000000000011		Last, first, Middle	Last, First, Middle	JPB	02	2,588.46	0.00	07/02
001	001CS004	000000000012		Last, first, Middle	Last, First, Middle	JPB	02	4,158.01	0.00	07/02


*	High Obligation Report	_


Worker ID	Case Number	NCP Name	Mo Accl	PA Arrears	NPA Arrears	Last Paid (Date, T	ype, Amt
145EN001			2,893.79	0.00	0.00	20150518 REO	2893.7
145EN001			1,097.00	0.00	0.00	20150522 INW	548.50
145EN001			1,535.00	0.00	118.06	20150527 INW	284.53
145EN001			1,244.00	0.00	0.00	20150424 REG	1244.0
145EN001			1,364.00	0.00	0.00	20150501 INW	1364.00
145EN001			1,164.00	0.00	0.00	20150522 INW	385.17
145EN001			1,083.00	0.00	738.71	20150519 INW	499.78
145EN001			1,183.00	0.00	0.00	20150529 INW	49.37
145EN001			1,201.00	0.00	2,284.23	20150529 INW	332.61
145EN001			1,834.00	7,538.13	13,031.11	20140829 REG	400.00
145EN001 C	ount		10				

Goal Seek Tool Review 4


3			(Gο	al S	ee	k To	ool				
9		Di	iternity Esta	hlishmant					Order Esta	Niehman		
Month/Year	Current Numerator	Current Denominator	Current Ratio	Target Ratio	Target Numerator	Number left to go	Current Numerator	Current Denominator	Current Ratio	Target Ratio	Target Numerator	Number lei
Sep-15	780	1.000	78.0%	80%	800	20	780	1.000	78.0%	80%	800	20
Aug-15			0.0%	80%	0	0			0.0%	80%	0	0
Jul-15			0.0%	80%	0	0			0.0%	80%	0	0
Jun-15			0.0%	80%	0	0			0.0%	80%	0	0
May-15			0.0%	80%	0	0	İ		0.0%	80%	0	0
Apr-15			0.0%	80%	0	0			0.0%	80%	0	0
Mar-15			0.0%	80%	0	0			0.0%	80%	0	0
Feb-15			0.0%	80%	0	0			0.0%	80%	0	0
Jan-15			0.0%	80%	0	0			0.0%	80%	0	0
Dec-14			0.0%	80%	0	0			0.0%	80%	0	0
Nov-14			0.0%	80%	0	0			0.0%	80%	0	0
Oct-14			0.0%	80%	0	0			0.0%	80%	0	0
Sep-14			0.0%	80%	0	0			0.0%	80%	0	0
Aug-14			0.0%	80%	0	0			0.0%	80%	0	0
Jul-14			0.0%	80%	0	0			0.0%	80%	0	0
Jun-14			0.0%	80%	0	0			0.0%	80%	0	0
May-14			0.0%	80%	0	0			0.0%	80%	0	0
Apr-14			0.0%	80%	0	0	İ		0.0%	80%	0	0
Mar-14			0.0%	80%	0	0			0.0%	80%	0	0
Feb-14			0.0%	80%	0	0			0.0%	80%	0	0
Jan-14			0.0%	80%	0	0			0.0%	80%	0	0
Dec-13			0.0%	80%	0	0			0.0%	80%	0	0
Nov-13			0.0%	80%	0	0			0.0%	80%	0	0

4				G	i02	al S	eek	(10	Ol				
			Curre	ent Support	Collectio	ns				Arrears Co	dections		
	fonth/Year	Current Numerator	Current Denominator	Current Ratio	Target Ratio	Target Numerator	Number left to go	Current Numerator	Current Denominator	Current Ratio	Target Ratio	Target Numerator	Numbe left to g
	Sep-15	78,000.00	100,000.00	78.0%	80%	80,000.00	2,000.00	780	1,000	0.0%	80%	800	20
	Aug-15			0.0%	80%	0.00	0.00			0.0%	80%	0	0
	Jul-15			0.0%	80%	0.00	0.00			0.0%	80%	0	0
	Jun-15			0.0%	80%	0.00	0.00			0.0%	80%	0	0
	May-15			0.0%	80%	0.00	0.00			0.0%	80%	0	0
	Apr-15			0.0%	80%	0.00	0.00			0.0%	80%	0	0
	Mar-15			0.0%	80%	0.00	0.00			0.0%	80%	0	0
	Feb-15			0.0%	80%	0.00	0.00			0.0%	80%	0	0
	Jan-15			0.0%	80%	0.00	0.00			0.0%	80%	0	0
	Dec-14			0.0%	80%	0.00	0.00			0.0%	80%	0	0
	Nov-14			0.0%	80%	0.00	0.00			0.0%	80%	0	0
	Oct-14			0.0%	80%	0.00	0.00			0.0%	80%	0	0
	Sep-14			0.0%	80%	0.00	0.00			0.0%	80%	0	0
	Aug-14			0.0%	80%	0.00	0.00			0.0%	80%	0	0
	Jul-14			0.0%	80%	0.00	0.00			0.0%	80%	0	0
	Jun-14			0.0%	80%	0.00	0.00			0.0%	80%	0	0
	May-14			0.0%	80%	0.00	0.00			0.0%	80%	0	0
	Apr-14			0.0%	80%	0.00	0.00			0.0%	80%	0	0
	Mar-14			0.0%	80%	0.00	0.00			0.0%	80%	0	0
	Feb-14			0.0%	80%	0.00	0.00			0.0%	80%	0	0
	Jan-14			0.0%	80%	0.00	0.00			0.0%	80%	0	0
	Dec-13			0.0%	80%	0.00	0.00			0.0%	80%	0	0
	Nov-13			0.0%	80%	0.00	0.00			0.0%	80%	0	0





IV-E vs. Non IV-E Comparison Report

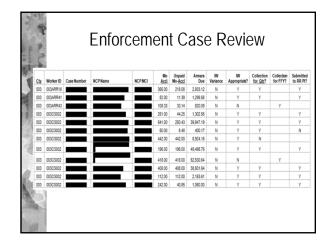


- P	\$ Needed to Reach Benchmark

County	Worker ID	Worker Name	Curr Supp Due	Curr Supp Coll	Ratio %	Amount Coll to increase 1%	Amount Coll to increase 2%	Amount Coll to increase 39
199 COUNTY NAME	199CS001	WORKER ONE	\$522,349	\$435,414	83.36%	\$5,223	\$10.447	\$15.670
199 COUNTY NAME	199CS002	WORKER TWO	\$620,638	\$506,159	81.55%	\$6,206	\$12,413	\$18.61
199 COUNTY NAME	199CS003	WORKER THREE	\$519.808	\$399.782	76.91%	\$5,198	\$10,396	\$15.59
199 COUNTY NAME	199CS004	WORKER FOUR	\$494,135	\$386,451	78.21%	\$4,941	\$9.883	\$14.82
199 COUNTY NAME	199CS005	WORKER FIVE	\$508,906	\$377,959	74.27%	\$5,089	\$10,178	\$15.26
199 COUNTY NAME	199CS006	WORKER SIX	\$580,785	\$451,811	77.79%	\$5,808	\$11,616	\$17.42
199 COUNTY NAME	199CS007	WORKER SEVEN	\$549,700	\$431,616	78.52%	\$5,497	\$10,994	\$16.49
199 COUNTY NAME	199CS008	WORKER EIGHT	\$13,655	\$11,329	82.97%	\$137	\$273	\$41
199 COUNTY NAME	199CS009	WORKER NINE	\$389.384	\$158.163	40.62%	\$3.894	\$7.788	\$11.68
Totals	19900009	HOWENTER	\$4,199,360	\$3,158,683	75,22%	\$41,994	\$83,987	\$125.98

County	Worker ID	Worker Name	Cases w Arrs Due	Cases w <u>Arrs</u> Paid	Ratio %	Nbr of Cases to increase 1%	Nbr of Cases to increase 2%	Nbr of Cases to increase 3%
199 COUNTY NAME	199CSO01	WORKER ONE	209	163	77.99%	2.1	4.2	6.3
199 COUNTY NAME	199CSO02	WORKER TWO	193	167	86.53%	1.9	3.9	5.8
199 COUNTY NAME	199CSO03	WORKER THREE	181	141	77.90%	1.8	3.6	5.4
199 COUNTY NAME	199CSO04	WORKER FOUR	186	138	74.19%	1.9	3.7	5.6
199 COUNTY NAME	199CSO05	WORKER FIVE	182	140	76.92%	1.8	3.6	5.5
199 COUNTY NAME	199CSO06	WORKER SIX	177	130	73.45%	1.8	3.5	5.
199 COUNTY NAME	199CSO07	WORKER SEVEN	179	143	79.89%	1.8	3.6	5.
199 COUNTY NAME	199CS008	WORKER EIGHT	55	35	63.64%	0.5	1.1	1.
199 COUNTY NAME	199CSO09	WORKER NINE	203	102	50.25%	2.0	4.1	6.1
TOTAL			1,565	1,159	74.06%	15.7	31.3	47.0





To the same	How to Make a Report
	DIY
	Or
	Pirate?

Thank you!
